
The Complete Step-by-Step Guide to Full-Time RV Living

Full-time RV living is a popular and rewarding lifestyle that offers freedom, flexibility, and adventure. If you're considering making the switch to RV life, this comprehensive guide will provide you with everything you need to know to get started.



RV Living Made Easy: Step by Step Guide on How to Get Started with Living Full Time in an RV, Travel the World, and Live on Your Terms by Missy Scott

★★★★★ 4.6 out of 5
Language : English
File size : 2869 KB
Text-to-Speech : Enabled
Screen Reader : Supported
Enhanced typesetting: Enabled
Word Wise : Enabled
Lending : Enabled



: 65 pages

Step 1: Choosing the Right RV

Print length

The first step in full-time RV living is choosing the right RV. There are many different types and sizes of RVs available, so it's important to do your research and find one that fits your needs and budget.

Here are some things to consider when choosing an RV:

- **Size:** How many people will be living in the RV? How much space do you need for sleeping, cooking, and storage?
- Type: There are three main types of RVs: Class A, Class B, and Class C. Class A RVs are the largest and most luxurious, while Class B RVs are the smallest and most maneuverable. Class C RVs are a good middle ground between the two.
- **Floor plan:** The floor plan of an RV is important to consider. Make sure that the RV has a layout that works for you and your family.
- Budget: RVs can range in price from a few thousand dollars to over a hundred thousand dollars. It's important to set a budget before you start shopping.

Step 2: Budgeting for Expenses

Once you've chosen an RV, it's important to budget for the expenses of full-time RV living. These expenses can include:

- RV payment: If you're financing your RV, you'll need to make monthly payments.
- Insurance: RV insurance is required by law in most states. The cost of insurance will vary depending on the type of RV you have and your driving record.
- Fuel: The cost of fuel will vary depending on the size of your RV and how much you drive.
- Campground fees: Campground fees can range from a few dollars per night to over a hundred dollars per night. The cost will vary depending on the location and amenities of the campground.

- Food: The cost of food will vary depending on your eating habits and where you shop.
- Utilities: You'll need to pay for utilities such as electricity, water, and propane.
- Maintenance: RVs require regular maintenance, so you'll need to budget for these costs.

Step 3: Finding the Perfect Campsite

Once you have an RV and a budget, it's time to start finding the perfect campsite. There are many different types of campgrounds available, so it's important to do your research and find one that fits your needs and budget.

Here are some things to consider when choosing a campground:

- Location: Where do you want to camp? Do you want to be near a beach, a lake, or a mountain?
- Amenities: What amenities are important to you? Do you need a pool, a laundry room, or a dog park?
- Cost: Campground fees can vary significantly. Make sure that the campground you choose fits within your budget.

Step 4: Packing for RV Life

Once you've found the perfect campsite, it's time to start packing for RV life. It's important to pack light, but you'll also need to make sure that you have everything you need.

Here are some essential items to pack for RV life:

- Clothing: Pack clothes for all types of weather. Don't forget to pack comfortable shoes and rain gear.
- Bedding: Pack sheets, blankets, and pillows. If you're camping in a cold climate, you may also want to pack a sleeping bag.
- Kitchenware: Pack dishes, silverware, pots, pans, and cooking utensils. Don't forget to pack a can opener and a corkscrew.
- **Food:** Pack non-perishable food items such as canned goods, pasta, and rice. You may also want to pack some fresh fruit and vegetables.
- Toiletries: Pack toiletries such as shampoo, soap, toothpaste, and toilet paper.
- First aid kit: Pack a first aid kit with basic medical supplies.
- Tools: Pack a basic tool kit with tools such as a hammer, screwdriver, and wrench.
- Documents: Pack important documents such as your driver's license, insurance cards, and registration.


Step 5: Adjusting to RV Life

Adjusting to RV life can take some time. Here are a few tips to help you make the transition:

- Be patient: It takes time to adjust to living in a small space. Be patient
 with yourself and with your family.
- Be flexible: RV life is full of surprises. Be flexible and willing to change your plans as needed.

- Be social: RV parks are a great place to meet other RVers. Get involved in activities and make new friends.
- Enjoy the journey: RV life is an adventure. Enjoy the ride and all the experiences that come with it.


Full-time RV living is a rewarding lifestyle that offers freedom, flexibility, and adventure. By following the steps in this guide, you can get started with RV life and enjoy all the benefits it has to offer.



RV Living Made Easy: Step by Step Guide on How to Get Started with Living Full Time in an RV, Travel the World, and Live on Your Terms by Missy Scott


★ ★ ★ ★ ★ 4.6 out of 5 : English Language File size : 2869 KB Text-to-Speech : Enabled Screen Reader : Supported Enhanced typesetting: Enabled Word Wise : Enabled : Enabled Lending Print length : 65 pages





Octopus as Pets: A Comprehensive Guide to Care, Costs, Tank, Health, and Diet

Octopuses are fascinating creatures, with their eight arms, unique intelligence, and ability to change color and texture. But are they suited to...



Akron, Ohio: A City of Poems

Akron, Ohio is a city with a rich literary history. From the works of Hart Crane to the poems of Etheridge Knight, Akron has been home to some of the most...