
Transform Your Garden into a Bird Sanctuary: A Comprehensive Guide to Feeding Houses and Birdbaths

: The Allure of Birding in Your Own Backyard

As nature lovers and outdoor enthusiasts, we often find ourselves drawn to the beauty and tranquility of the natural world. The presence of birds in our gardens adds an enchanting touch, captivating our senses with their melodious songs and vibrant colors. By providing them with suitable feeding houses and birdbaths, we not only support their well-being but also create a captivating spectacle right outside our windows.



Feeding Houses and Birdbaths in Your Garden - Making Your Feathered Friends Welcome in Your Garden (Gardening Series Book 11) by John Davidson

🚖 🚖 🚖 🚖 4 out of 5		
Language	: English	
File size	: 3180 KB	
Text-to-Speech	: Enabled	
Screen Reader	: Supported	
Enhanced typesetting	: Enabled	
Print length	: 46 pages	
Lending	: Enabled	



This comprehensive guide will delve into the fascinating world of bird feeding, offering invaluable insights into the types of feeding houses and birdbaths available, their respective benefits, and practical tips for maintaining them to ensure the health and happiness of your feathered visitors.

Chapter 1: Unveiling the Wonders of Feeding Houses

1.1 Types of Feeding Houses

The first step towards attracting birds to your garden is selecting the appropriate feeding house. Here's a closer look at the different types available:

- Hopper Feeders: These classic feeders feature a hopper-shaped container that dispenses birdseed when birds peck at it. They are versatile and can accommodate a wide variety of seed blends.
- Platform Feeders: As the name suggests, these feeders consist of a flat platform where birds can land and feed. They are ideal for birds that prefer to eat on the ground or low-hanging branches.
- Tube Feeders: With their long, cylindrical shape, tube feeders are particularly appealing to smaller birds like chickadees, finches, and nuthatches. They typically have perches around the base for the birds to cling to while feeding.
- Suet Feeders: Suet is a high-energy food source that many birds relish. Suet feeders are specifically designed to hold suet blocks or cakes, providing essential nourishment during the colder months.
- Window Feeders: These innovative feeders attach to windows, allowing you to observe birds up close while they feed. They are particularly suitable for smaller birds that may be hesitant to approach larger feeders.

1.2 Choosing the Right Feeding House

When selecting a feeding house, consider the following factors:

- Bird Species: Different bird species have different feeding preferences. Choose a feeder that is designed to attract the types of birds you wish to welcome into your garden.
- Size: Select a feeder that is proportional to the size of your garden and the number of birds you expect to visit.
- Durability: Opt for feeders made from weather-resistant materials like plastic or metal to ensure longevity in various weather conditions.
- Ease of Cleaning: Regularly cleaning your feeders is essential to prevent the spread of diseases. Choose feeders that are easy to disassemble and clean.

Chapter 2: The Vital Role of Birdbaths

In addition to feeding houses, birdbaths provide an equally important resource for birds. They serve multiple purposes:

- Hydration: Birds need access to fresh water for drinking and bathing, especially during hot and dry weather.
- Preening: Birds use water to keep their feathers clean and in good condition. Bathing helps remove dirt, parasites, and excess oils.
- Cooling Down: Birds can cool themselves down by splashing in water, particularly during hot summer days.

2.1 Types of Birdbaths

Birdbaths come in a wide range of designs and materials:

- Ground Birdbaths: These birdbaths are placed directly on the ground, making them easily accessible to all types of birds, including ground-feeders.
- Pedestal Birdbaths: Elevated on a pedestal or stand, these birdbaths offer a more elegant look and can be placed in various locations in your garden.
- Wall-Mounted Birdbaths: As the name suggests, these birdbaths are mounted on walls or fences, saving space and creating a unique focal point.
- Solar-Powered Birdbaths: These birdbaths feature a solar panel that powers a small pump, keeping the water circulating and preventing stagnation.
- Heated Birdbaths: Heated birdbaths provide unfrozen water during winter months, ensuring that birds have access to water even in cold climates.

2.2 Choosing the Right Birdbath

When choosing a birdbath, consider these factors:

- **Depth:** The ideal depth for a birdbath is between 1-3 inches. This allows birds to bathe without submerging their heads underwater.
- Material: Birdbaths can be made from a variety of materials, including plastic, concrete, ceramic, and metal. Choose a material that is durable, weather-resistant, and easy to clean.
- Location: Place your birdbath in a location that is visible to birds, away from potential predators, and with access to sunlight for warmth.

Chapter 3: Maintenance and Safety Considerations

To ensure the health and safety of your feathered visitors, proper maintenance of feeding houses and birdbaths is crucial:

3.1 Feeding House Maintenance

- Regular Cleaning: Clean your feeding houses every 2-3 weeks to prevent the buildup of mold, bacteria, and spoiled seed.
- Seed Storage: Store birdseed in a cool, dry place to prevent spoilage.
 Discard any moldy or wet seed.
- Predator Protection: Place your feeding houses in areas that are not easily accessible to predators, such as cats or squirrels.


3.2 Birdbath Maintenance

- Regular Cleaning: Clean your birdbaths every few days to prevent algae growth and water stagnation.
- Water Replacement: Replace the water in your birdbaths regularly, especially during hot weather when it evaporates quickly.
- Debris Removal: Remove any leaves, twigs, or other debris that may accumulate in your birdbaths.

: A Sanctuary for Feathered Friends

By providing nourishing food through feeding houses and refreshing water through birdbaths, you can create a welcoming oasis for birds in your garden. These elements provide essential sustenance, shelter, and opportunities for bathing and preening. In return, birds bring endless joy and wonder to our outdoor spaces. Embrace the art of bird feeding and birdbath maintenance, and witness the transformative power it has on your garden and the feathered visitors it attracts.


Remember, observing and interacting with wildlife is a privilege. Always respect the birds' natural instincts and avoid disturbing their daily routines. By creating a sustainable and harmonious environment, you can foster a thriving bird population that will continue to enchant you for years to come.



Feeding Houses and Birdbaths in Your Garden - Making Your Feathered Friends Welcome in Your Garden (Gardening Series Book 11) by John Davidson


****	4 out of 5
Language	: English
File size	: 3180 KB
Text-to-Speech	: Enabled
Screen Reader	: Supported
Enhanced typese	tting: Enabled
Print length	: 46 pages
Lending	: Enabled





Octopus as Pets: A Comprehensive Guide to Care, Costs, Tank, Health, and Diet

Octopuses are fascinating creatures, with their eight arms, unique intelligence, and ability to change color and texture. But are they suited to...



Akron, Ohio: A City of Poems

Akron, Ohio is a city with a rich literary history. From the works of Hart Crane to the poems of Etheridge Knight, Akron has been home to some of the most...